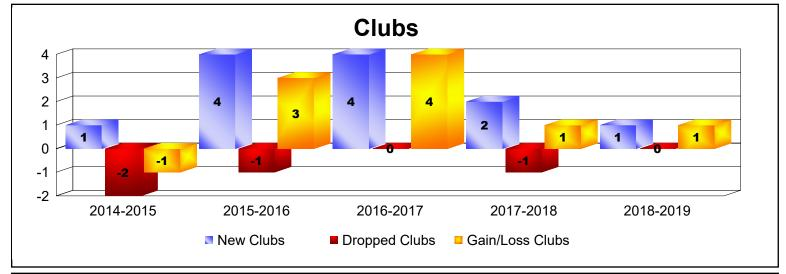
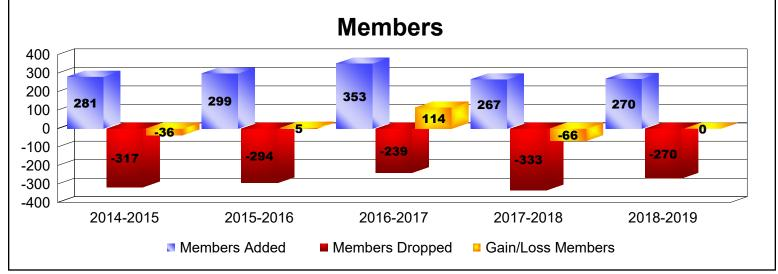
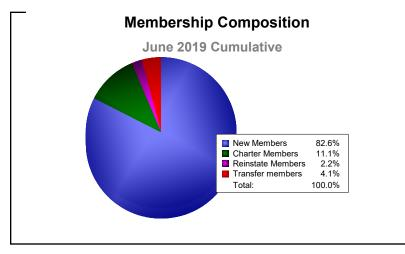
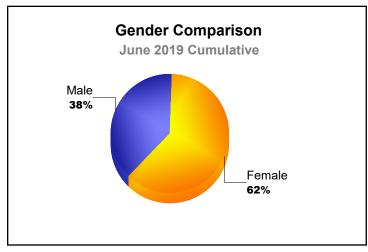
District 20 K1 As of June 2019 Cumulative

Year	New Clubs	Dropped Clubs	Gain/ Loss Clubs	New Members	Charter Members	Reinstate Members	Transfer Members	Total Member Added	Total Members Dropped	Gain/ Loss Members
2014-2015	1	-2	-1	225	43	7	6	281	-317	-36
2015-2016	4	-1	3	184	105	7	3	299	-294	5
2016-2017	4	0	4	237	102	11	3	353	-239	114
2017-2018	2	-1	1	207	43	11	6	267	-333	-66
2018-2019	1	0	1	223	30	6	11	270	-270	0
Average	2	-1	2	215	65	8	6	294	-291	3









MBR0065 Page 1 of 1 10/23/2019 1:29:16PM